#### The flow of crime guns

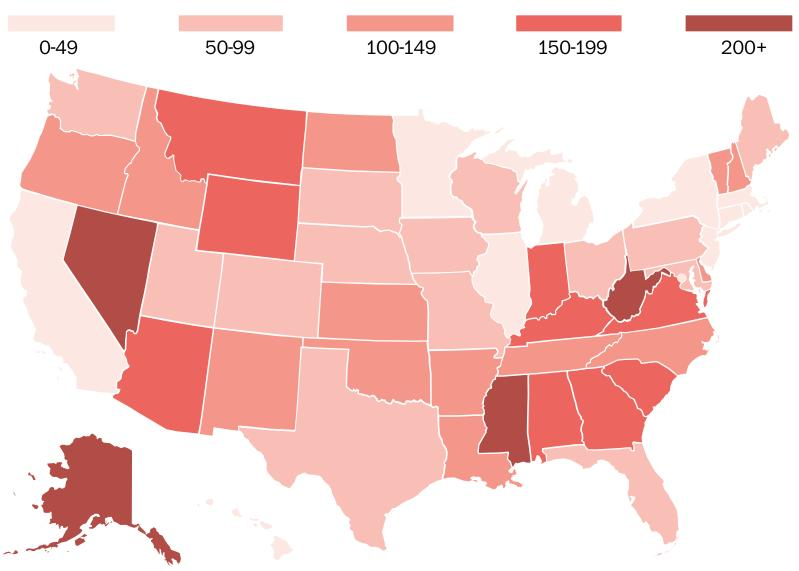
Net flow of guns recovered in criminal investigations, 2012 to 2016

# **Neutral Net exporters Net importers** More crime guns trafficked Similar rates of crime guns More crime guns trafficked out of than into the state trafficked into and out of the state into than out of the state

Source: Bureau of Alcohol, Tobacco, Firearms and Explosives

#### Where crime guns come from

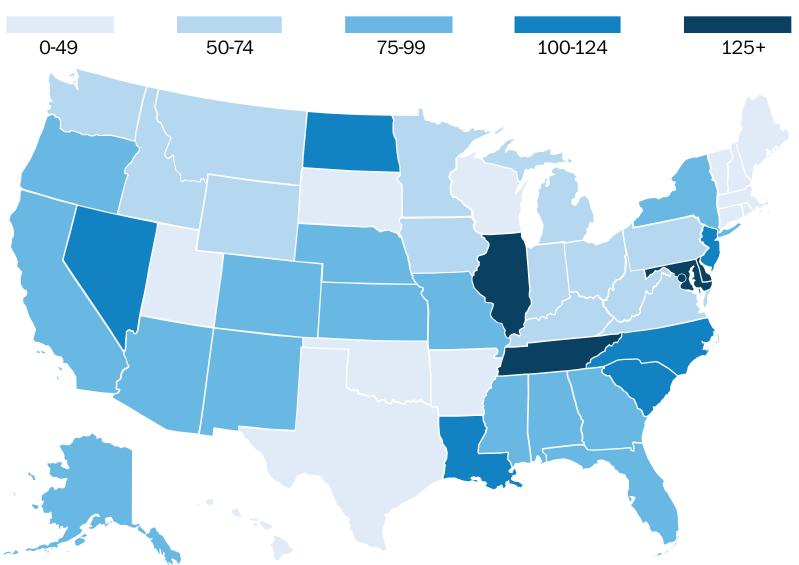
Number of crime guns trafficked out of state per 100k population, 2012-2016



Source: Bureau of Alcohol, Tobacco, Firearms and Explosives

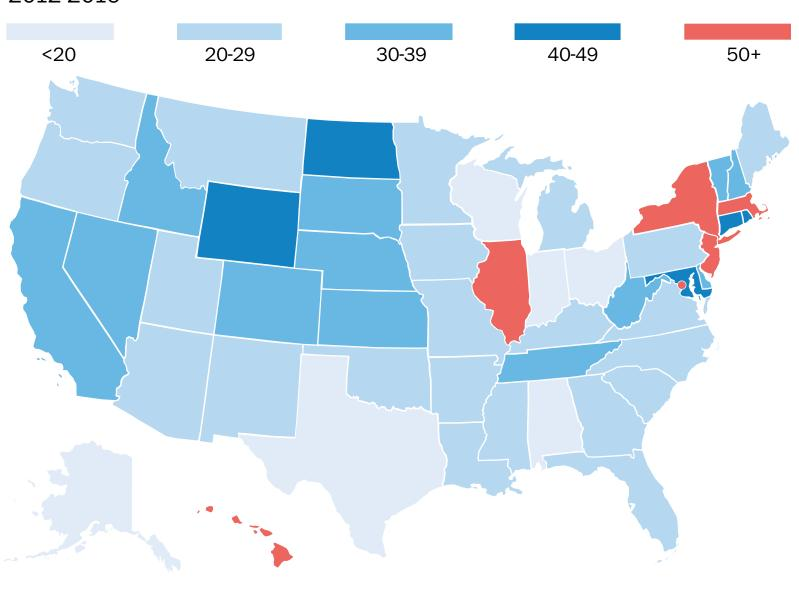
### Where crime guns go

Number of crime guns trafficked into state per 100k population, 2012-2016



Source: Bureau of Alcohol, Tobacco, Firearms and Explosives

## **Percent of recovered crime guns purchased out of state** 2012-2016



Source: Bureau of Alcohol, Tobacco, Firearms and Explosives