

contents

SPRING **2019** 



10
DEADLINES & DETAILS
WEDDING GUESTBOOK
ALTERNATIVES

GREAT PHOTO IDEAS FOR A MEMORABLE WEDDING

04
TABLESCAPES

FUN CATERING Alternatives



Executive Publishers

GREG AND SUZANNE FOX

Managing Editor SUZANNE FOX

SUZANNE F

Editor

LIZ MCGEHEE

Creative Director

DIANNE WALLER

Art Director
JENNIFER
CABALLERO

Writers
SARIKA
MIRCHANDANI

Design

TRA PHAM

Web/Digital

**NEAL BOYD** 

LAURA FURR MERICAS

MICHELE ROBERT POCHE

> PATRICIA DANFLOUS

©2017 Jumpstart Publishing, LLC. • PO Box 8, Mandeville, LA 70470 All rights reserved. • info@foxprintservices.com



# WALLIS COLUMBUS CLUB HALL RENTALS







## Thank you to all our loyal customers for making us the Best Wedding and Event Venue in Fort Bend!



8 Private Ballrooms | Chapel and Gazebos | Seating for 50 - 1,000 Guests Customized Wedding Packages

Galas, Weddings, Meetings & Catering
11627 FM 1464, Richmond, TX 77407 • 281-277-7888





IF YOU'RE
HAVING A
COUNTRY
WEDDING THIS
SEASON OR
PLAN TO HAVE
THE RECEPTION
IN A BREATHTAKING BARN,
IT'S EASY TO
GO RUSTIC.

Try wood elements and natural autumn flora like twigs, apples, vines, burnt orange flowers or leaves, tree stumps, tiny squash painted over in gold pears and wheat. If you're feeling bold, use faux fur as table runners. Faux antlers also add a rugged touch.






# ANOTHER LOOK WE LOVE THIS FALL IS SIMPLE WHITE LINEN PAIRED WITH TRANSLUCENT BLUE ACCESSORIES.

Transparent blue mason jars, vases and glassware are the way to go. These colors really brighten up a room, and they're easy to pair with nearly any fall centerpiece. You can keep it simple with a few vases here and there or go big with a showstealing centerpiece.





# PRESIDENTE Ballroom



OPENHOUSE March 2, 2019 12 = 5 PM

FREE ADMISSION

## VENDOR EXPO/FASHION SHOW

Are you ready for a magical experience?
Come sample amazing food, cake tasting, photo booths, fashion show, and much more!





CALL TODAY!



1503 SPUR 529 • ROSENBERG, TEXAS

281-239-6961

A grand exit. For day weddings, give your guests something colorful to throw as you leave the reception. For night, providing them with something illuminated, such as sparklers, lights the way beautifully in photographs.



A "thank you" picture. Before you take off your elegant wedding duds, take one minute to pose for a picture together holding a thank you sign (prepared in advance) so you can include the photo with your thank you notes.







An aerial view. Of the ceremony, the first dance or the cutting of the cake. It's all about the dress really. You definitely want to catch it in all its glory from this impressive angle.



A "first look" shot. The look on anyone's face when the fully-bedecked bride is first presented is always priceless. Be sure to capture the expressions of the bridesmaids, the groom and especially the father of the bride.



A generational moment. Capture three (or more) generations on the bride or groom's side. The women could opt for something different and include simply their hands and wedding rings. Or the couple could pose together each holding a wedding photo of his or her parents.

# FOR A MEMORABLE WEDDING ALBUM

DON'T BE ONE OF THOSE COUPLES WHO THINK OF A GREAT WEDDING SHOT AFTER THE CAKE HAS BEEN DEVOURED, THE RICE THROWN AND THE DRESS HEIRLOOMED. TAKE SOME TIME TO BRAINSTORM AND COME UP WITH A LIST OF THE SHOTS YOU WANT SO YOU DON'T MISS THAT PERFECT MOMENT.





Cupcakes • Brownies • Cookies • Cake Pops

110 Crabb River Rd. @ FM 762, Next to Shell

Tues.-Fri. 10am-6pm • Sat. 9am-2pm

281-937-7146

281-937-7146

## Auto Loans • Credit Cards • Mortgages 🐞

4911 Mustang Ave. Rosenberg, Texas 77471 | 281.342.8245

2308 First St. Rosenberg, Texas 77471 | 281.238.9336







I2 months +	CELEBRATE!
$\square$ Select date, time and place. Then reserve venues!	GELEDRATE
☐ Decide on wedding size and style.	Rosenberg Civic Center
☐ Hire wedding consultant (if applicable) and create wedding website.	
Shop for gown.	
☐ Begin guest list.	
9-12 months	
☐ Research honeymoon destinations.	
☐ Book musicians, DJ, florist, photographer, videographer and limousines.	
☐ Order invitations.	
☐ Purchase gown and begin alterations.	
☐ Ask friends to be in wedding party and order bridesmaid dresses.	
51 /	
6-9 months	
$\square$ Finalize guest list and send save-the-date cards.	San Control of the Co
$\square$ Book appointments for hair, nails and make-up.	and the second second
Reserve attire for groom and groomsmen.	TOTAL 18 18 18 18 18 18 18 18 18 18 18 18 18
Order cake(s).	Control of the second
☐ Purchase rings.	
3-6 months	
☐ Secure bridal accessories (such as shoes, jewelry, garter and mementos)	
☐ Give musicians a list of songs you want them to play (or to avoid). ☐ Make food choices with venue.	
Thake lood choices with vehice.	
2 months	
☐ Mail invitations.	
l month	
$\square$ Give photographer a list of pictures you want taken.	
I week	
☐ Give final head count to reception venue.	
The day before	
The day before	
<ul><li>☐ Hold rehearsal ceremony and dinner.</li><li>☐ Deliver everything to site and work out any kinks.</li></ul>	
☐ Give marriage license to officiant.	
☐ Present gifts to wedding party, parents and any other honored guests.	
Trescrit girls to wedding par ty, parents and any other nonored guests.	
The day of	NEETINGS DOWNER DARRESS
☐ Give rings and officiant's fee to best man.	MEETINGS • PRIVATE PARTIES •
☐ Designate liaison for photographer to ensure all necessary pictures	BANQUET • WEDDINGS •
are taken.	FRIENDLY STAFF • AFFORDABLE •
□ EXHALE!	GREAT LOCATION • FLEXIBLE
NOTE: Larger cities have long waiting lists for wedding vendors so you may need to act sooner!	ROSENBERGCIVICCENTER.COM



By Michele Robert Porche

FORMAL OR RUSTIC. LEATHER BOUND OR
ENGRAVED METAL. LINED OR UNLINED. THERE
ARE MANY CHOICES TO BE MADE WITH THE
TRADITIONAL SIGN-IN BOOKS YOU PROVIDE FOR
YOUR GUESTS. OR ... YOU CAN GO AN ENTIRELY
DIFFERENT ROUTE FOR YOUR WEDDING WITH
ONE OF OUR CREATIVE ALTERNATIVES.

## CREATE A BUCKET LIST.

Ask your guests to flip through the pages of an atlas (bonus points for vintage) and leave their names and messages on one destination they've visited and wish to recommend (or on a destination they hope to visit and why). Selecting your vacation spot using this unique keepsake each year will be a lovely reminder of your wedding day.



#### **GROW YOUR ART COLLECTION.**

Provide a large canvas (or several), paint and brushes for your guests and invite them to create art for your home. Customize it to your taste by selecting the paint colors and furnishing a grid or design to guide your "artists." Or display a completed painting and simply ask guests to sign their names to a certain section (ex. blank leaves on a tree, etc.)



#### **DECK YOUR HALLS.**

child; a child

love. My love for be fall in out of

have/begin to

More than likely, you don't have a great deal of holiday decorations for your home just yet. Why not let your guests take care of that for you by supplying them with boxes of blank ornaments and colored Sharpies at the sign-in table? Invite them to sign and design the pieces personally to create the most memorable Christmas tree ever!

## EXPAND YOUR VOCABULARY.

erson; sexual feeling or desire: wh

Purchase a hardcover dictionary and place it on the sign-in table with an assortment of colored pens. Ask your guests to find and circle a word that best describes you both as a couple and leave their messages there. Imagine your delight when thumbing through its pages for the proper spelling of "ubiquitous" and you happen upon your grandmother's warm sentiments.



## FUN CATERING Alternatives

By Laura Fur Mericas

Whether or not you are traditional, your wedding food should reflect something special about you and your new spouse on the big day. So don't be afraid to throw out the rule book, and show them what you're really made of. Maybe you went to a baseball game on your first date or walked along the beach. Place cards at a food truck or hot dog stand that explain the significance of the meal.

Let your food tell the story of you.

Today, ice cream bars, candy bars, sushi bars, charcuterie bars, popcorn bars and everything else in between, have set the bar even higher!





BRUNCH — Equally delicious and cost effective is the revamped trend of daytime or Sunday weddings. And nothing says Sunday Funday quite like waffles, pancakes, coffee and mimosas. So, if you're an early riser, or a firm believer that the first meal of the day is the most important, a brunch bash could be the perfect plan for you.



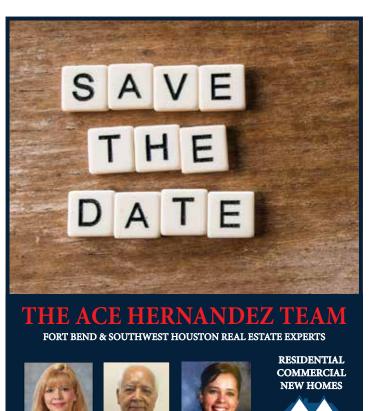


Foodies will fall in love with immersive food stations. Whether it's a pig roast, pizza tossing, barbecue grilling or fondue dipping, couples and guests who want to do more than dance the night away can enjoy these new, interactive options.

#### SETTING THE BAR

A bar is where many couples can get their creative juices flowing. Usually the personalized take on the bar includes custom "his" and "hers" cocktails that play off the newlyweds' drinks of choice. But today, ice cream bars, candy bars, sushi bars, charcuterie bars, popcorn bars and everything else in between, have set the bar even higher!





Dr. Kyle D. McCrea & Dr. Victoria Vo YOUR HOME FOR DENTISTRY

Dr. McCrea has been creating healthy, beautiful smiles in Richmond/Rosenberg since 1994. Dr. McCrea and Dr. Vo are both graduates of and current Professors at the Herman Hospital based General Practice Residency Program for UTDS Houston. Their goal is to work with each patient to produce the best possible outcome based on that patient's individual needs and desires.

From Check-ups to Implants to Braces, We want to be your home for Dentistry

Visit us at **mccreadds.com** to learn more about our office, our outstanding team & services we offer

601 South Second St. • Richmond, TX 77469 281-342-2121

**∠** Care Credit

VIEW ALL OF OUR LISTINGS AT www.acehernandez.com



Get your car ready for your special day!

LANE 50

**Custom Repairs**  Frame Alignments

Insurance Claims Welcome



1405 Jackson Street • 281-342-2198 w

Richmond Texas 77469

www.mariospaintandbody.com





## FLOWER POWER

Match your hair piece or crown with your bouquet to really wow your wedding crowd.



Many women are opting for messy fishtail braids, untidy side buns and even natural styles. Hair ornaments are also huge right now.











- Barbeque
- Fresh & Smoked Meats
- Catering
- Bakery
- Pecan Smoked Sausage
- Deer Processing

### Let Us Cater For You!

Highway 60 • East Bernard, Texas 77435 (979) 335-7921 • 1-800-844-MEAT

Tues. — Sat. 7 AM to 6 PM • Sun. 8 AM to 2 PM • Closed Mondays

Smokehouse Meat Can't Be Beat!

# 2 WEEKS FREE IN YOUR INBOX!

The Fort Bend Herald E-Edition - delivered to you ABSOLUTELY FREE for 2 weeks\*

"I love taking the Fort Bend Herald and can't wait for it to arrive at my home each day. I enjoy reading all of our news cover-to-cover.

> Shirley Whitehead Richmond, TX




YOUR BEST AND MOST RELIABLE SOURCE FOR NEWS AND INFORMATION

CALL US AT


It's Easy! Get your 2-Week FREE trial now. 281-342-4474



\*New Subscriber Offer Only. Must not have been an active subscriber in the past 60 days.









Your

**X** Bath

Specialist

Kitchen

ecor on a Dime owner Louise Ostrander met Teri Gilberg (better known as the Re-Modelista) through a client. "My client was using Teri to remodel her kitchen," says Louise. "She asked me to help verify her backsplash and paint choices. I had read about the Remodelista and I wanted to meet her, so my client set us up. Teri told me she hates what I do (design and decor). I told her I hate what she does (executing projects). So we struck up a deal and we've referred clients to each other ever since!"

So when Louise and her husband Dan bought their fixer upper dream home "as is," there was no question who would do the remodeling: Teri! "You name it, we did it. We remodeled the entire house from top to bottom," says Louise. "We broke walls, took out a step down, reconfigured the kitchen, painted cabinets, put in all new doors, installed all new lighting. retextured the walls, added all new plumbing fixtures and put in new countertops in the kitchen and baths. Plus we painted every single surface. This was the first time Teri did work for me personally. She is a tough cookie but a great joy to work with. When we started the project, we walked through the house. Room by room, Teri created a detailed line item bid. She was very honest. She let us know in the beginning that demo-ing an entire house is rough. Each time we got the deer-in-theheadlights look, Teri was very reassuring. She let us know that when it's all done, when the dust is settled, we'd have but a small memory of this. I loved that we had her to fall back on. When things changed, as they inevitably do when remodeling, she would always call and come over to talk. She is responsive and a team player. Christian Galvan was the foreman in charge of our project. He was also great to work with as Teri's right hand man. The entire crew became like family!"

While Teri and her crew worked on Louise and Dan's dream home, Louise worked her magic in her previous home. "As I do for my clients, I staged my home with only existing items." Louise and Dan's Sugar Land home of 25 years sold in less than two weeks.

They moved their belongings to storage and lived with her mother. On "move day," the Ostranders were surprised. "It was a Sunday," says Louise. "But Teri and her crew showed up! We didn't expect them, but they were out there ready to

they were out there ready to help. They rolled up their sleeves and got it done. I was blown away!"

"I give my clients choices when recommending contractors," says Louise. "Teri is always a choice, and she sells herself. This experience has provided me the certainty that when I recommend Teri, she will take care of my clients. She always does what she says she is going to do."

Visit "Decor on a Dime by Louise Ostrander" on Facebook or schedule a room by room consultation by contacting Louise at louostrander@comcast.net.

#### Re-Modelista:

Your Home Renovation Specialist Specializes in Kitchen and Bath Remodels

"She Gets the Job Done!" 832-535-2501 • cell: 832-731-3191

www.theremodelista.com